






Cube. Excellent.

Feel free to touch. CUBE exudes true craftmanship.

Laying the floor is simplicity itself thanks to the tongue & groove profile. And this is the only bit with CUBE that is actually level. That, of course, is the whole point of it. This natural wood panel forms part of the Admonter ELEMENTs range, and its appeal comes from its multi-dimensional nature.

Totally enchanting. Walls, ceilings, furniture and objects all automatically gain that extra charm factor from CUBE. Our range comprises nine different designs. CUBE comes in Larch, Larch dark, Oak, Oak medium, Stone Pine, Stone Pine white and American Walnut. There are two additional special options made from sunbaked reclaimed wood and reclaimed alder. Each of these separate products has a grain pattern, a finish and a format that suits it perfectly.





		Toplayer	Texture	Surface	Format (mm)
1	Reclaimed wood Alder grey	6-10	rough sawn	untreated	21 x 281 x 1645
2	Reclaimed wood sunbaked	6-10	rough sawn	untreated	21 x 281 x 1645
3	Oak	3-6	rough sawn	natural oiled	18 x 237 x 1237
4	Oak medium	3-6	rough sawn	natural oiled	18 x 237 x 1237
5	Larch dark	3-6	brushed	natural oiled	18 x 237 x 1237
6	Larch white	3-6	sanded	white oiled	18 x 237 x 1237
7	American Walnut	3-6	sanded	natural oiled	18 x 237 x 1237
8	Stone Pine	3-6	brushed	natural oiled	18 x 237 x 1237
9	Stone Pine white	3-6	brushed	white oiled	18 x 237 x 1237

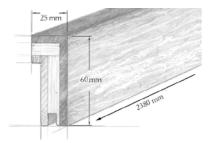
The new dimension of wood



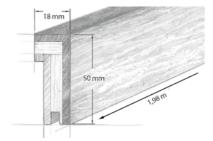
Cube. Accessories.

Matching trim:

Reclaimed wood alder grey and Reclaimed wood sunbaked



For all other products



CUBE Table: Size: 1030 x 600 mm






front view



side view









Galleria.

Unique, the feeling of Admonter wood.

The wall cladding elements Galleria give the interesting look of floor boards on the wall. They offer individual and deep textures that would be beyond the possibility of a board structure that would be laid on a floor.

Admonter wood goes up on walls. The new wall cladding elements Galleria in plank-design offer individual and deep textures beyond the possibilities of a floorboard. Fascinating variety. Fast and easy in handling. Unique, the feeling of Admonter wood.





		Toplayer	Texture	Surface	Format (mm)
1	Reclaimed wood hacked H3	8	rough sawn	untreated / natural oiled	19 x 244 x 1800/2100/2250/2400
2	Reclaimed wood Alder grey	7-9	rough sawn	untreated	19 x 244 x 1800/2100/2250/2400
3	Reclaimed wood Larch	5	brushed	untreated / natural oiled	19 x 244 x 1800/2100/2250/2400
4	Reclaimed wood hacked H2	6	rough sawn	untreated / natural oiled	19 x 244 x 1800/2100/2250/2400
5	Reclaimed wood extreme	5	rough sawn	untreated / natural oiled	19 x 244 x 1800/2100/2250/2400
6	Oak rustic	3,6	brushed	untreated / natural oiled	19 x 244 x 2400
7	Spruce hacked H1 black	6	rough sawn	untreated / natural oiled	19 x 244 x 2400
8	Spruce hacked H1 blue	6	rough sawn	untreated / natural oiled	19 x 244 x 2400
9	Spruce hacked H1 brown	6	rough sawn	untreated / natural oiled	19 x 244 x 2400

Wood goes up the walls



Galleria. Accessories.

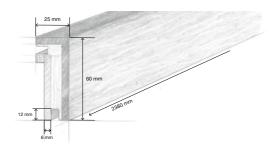
Installation:

grooved on all four sides with false tongue



Matching trim:

for all Galleria products



Metal fixing:

for a simple installation; 100 pcs. / pack - sufficient for approx. 9 m²



GALLERIA Impression:

natural materials bonded onto Galleria elements / Standard size: 244 x 2400 mm



Reclaimed wood hacked H3 unfinished with alpine hay and marguerite



Reclaimed wood extreme unfinished with lavender, dark stained



Reclaimed wood Alder grey unfinished with cornflower blue





